



# **HD710 AC Drive**

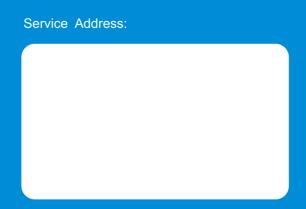
#### **Guangzhou HEDY Industrial Automation CO., Ltd.**

Factory Address: No.63, Punan Road, Yunpu Industry Park, Huangpu District, Guangzhou, Guangdong, 510760, China

R&D Center: Attached Building of Mingzhu Industry&Business, Xinzhong Road, Baishizhou Area, Nanshan District, Shenzhen, 518053, China

Technical Support Hotline: +86-4007-000-885

Web Site: Http://IAC.hedy.com.cn





## **Company Profile**



HEDY GROUP headquarters is located at Yunpu Industry Park, Huangpu District, Guangzhou. It covers an area of nearly 133,334 square meters with a floor area of 200,000 square meters. It is one of the best electronic industrial park in China.

HEDY GROUP is a diversified group company that sets up a number of subsidiaries, operating different types of products: industrial automation, IT, household appliance, real estate, hotel, medicine and so on. Its subsidiary "HEDY Holding Co., Ltd." listed in 2004.

Guangzhou HEDY Industrial Automation CO., Ltd. (HDIAC) is professional at R&D, manufacture and sales of industrial automation control equipments. We have an extremely comprehensive and quality guaranteed producing chain which includes the molding, punching, injecting, coating, AI, SMT, assembling and so on.

Theory of business: global synchronic research and development, total design and manufacture, and international brand operation.

Vision: We have dedicated ourselves to be one of the world's top industrial control equipment suppliers.

Mission: We have made great efforts to focus on the needs of customers, provide competitive solutions and services, continue to create the maximum profit for the customers and make contributions to our national electrical automation industry.







#### **Product Outlook**

#### **Performance Features**

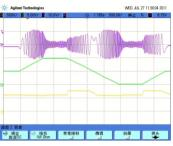
- Advanced motor control algorithm
- High performance open loop vector control
- Optimal V/F mode
- Excellent ramp slope control
- Fast autotune (less than one minute)
- Overload: 150% rated output current, one minute
- Low frequency torque:

0.5Hz: 100% rated torque


1Hz: 150% rated torque

#### **The Main Hardware Features**


- Dual CPU processing, more precise control
- Using the latest generation IGBT
- With internal brake unit
- Inner EMC filter with breakpoint design, convenient for access and disconnection, meet different application requirements
- PCBA coating process, increase environment adaptability
- Unique control terminals: simple electronic switch set to complete the conversion between source and sink of I/O terminals
- Reference (current) loose, trip or not could be selected
- IGBT thermal design
- Wireless fan block design, easy to replace or maintain
- Connecting auxiliary fan makes the drive suitable for worse environment



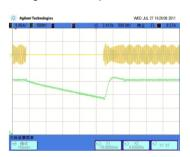
0.1s urgent Acce. & Dece. running



Excellent voltage and current control



0.5Hz urgent full load operation in V/F mode



Excellent spinning



 $\sim$  2

#### **Product Outlook**

#### The Main Function Features

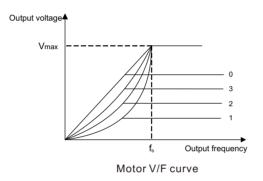
- Simple parameters, easy to use
- Low DC voltage operation mode(400V)
- AVF
- Switching frequency automatic adjustment
- Catch spinning function
- DC injection braking
- Jump frequency control function
- Powerful electronic potentiometer function, adjust reference conveniently
- Standard MODBUS-RTU
- The comprehensive protection function:

Fast protection for output shortage, over current, over load, over voltage, under voltage, phase loss, over heat (heatsink and junction), external trip, etc.

4 preset speeds (decided by control terminals)

- V/F selection:
  - User defined
  - 1.2 law ramp
  - 1.7 law ramp
  - 2.0 law ramp

Bias performance can be achieved by related terminals.



### **General Technical Data**

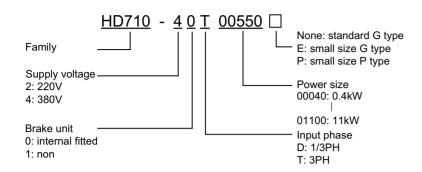
	Input voltage U <sub>in</sub>	200V (-10%)~240V (+10%) 1/3PH 380V (-10%)~480V (+10%) 3PH			
Input power	Input frequency	50Hz/60Hz (±2Hz)			
	Maximum supply imbalance	≤3%			
Davies autout	Output voltage	0V~U <sub>in</sub>			
Power output	Output frequency	0Hz~300Hz			
	Voltage control	V/F, open loop vector control			
	Switching frequency	1kHz~15kHz			
	Adjust speed range	Open loop vector -1:100, V/F mode -1:50			
	Start torque	0.5Hz: 100% rated torque, 1Hz: 150% rated torque			
Main performance	Torque accuracy	7%			
function	Reference resolution	Digit- 0.01Hz, Analogue- 0.1%×Max. frequency			
	Accel. & Decel. rate	0.1s~3600s			
	Voltage boost	0.1%~30.0%			
	Overload	Standard type, E type: 150% rated output current, 1 minute P type: 110% rated output current, 1 minute			

### **General Technical Data**

V/F		4 types: V/F (user can program) and ramp (2.0 power, 1.7 power, 1.2 power)				
Main performance		Injection frequency: 0.0%~100.0% Max. frequency				
	DC braking	Injection current: 0.0%~300.0% rated current				
		Injection time: 0.00s~60.00s				
	Dynamic brake	Brake rate: 0.0%∼100.0%				
function	Jog	Jog frequency: 0.00Hz∼50.00Hz				
		Jog acceleration and deceleration rate: 0.1s∼60.0s				
		Jog interval time: 0.1s~60.0s				
	Preset	4 preset (decided by control terminals)				
	AVR	Maintain the rated output voltage when the input power supply voltage changed.				
	Reference source	Digit: keypad, motorized pot (E-Pot), comms.				
	Treference source	Analogue: Al1: 0V $\sim$ 10V, 0(4) mA $\sim$ 20mA				
	Operating mode	Keypad, control terminal, serial comms.				
	Digital input terminals	DI1~DI3: programmable terminals				
Control terminal	Digital output terminal	DO1: programmable terminal, maximum output current: 50mA				
	Analogue output terminal	AO1: programmable terminal, 0V~10V				
	Status relay	1 programmable relay, contactor data: AC250V/2A (COS $\varphi$ =1) AC250V/1A (COS $\varphi$ =0.4) DC30V/1A				
Comms.	Connector	RJ-45 port				
Comms.	Protocol	Modbus RTU				
	Altitude	1000m rated 1000m~3000m, 1% current derating				
	Operating temperature	−10°C∼+40°C				
	Max. humidity	≤90%RH, no-condensing				
Environment	Vibration	$\leq$ 5.9m/s <sup>2</sup> (0.6g)				
	Storage temperature	-40℃~+70℃				
Running environment		Indoor, non-flammable, no corrosive gasses, no contamination with electrically conductive material, avoid dust which may restrict the fan.				
Options		LED keypad, HDOM-232, HDOM-USB, keypad pallet, PCTools, etc.				
Protection		Output shortage, over current, over load, over voltage, under Voltage, phase loss, over heat (heatsink and junction), external trip, etc.				
Efficiency		1.5kW and below: ≥89% 2.2kW~7.5kW: ≥93%				
Mounting method		Surface mounting, through hole				
E	Enclosure	IP20, IP21 (by adding option device)				
Cooling method		220V/ 0.4kW model is nature cool, others are forced air cool				

3 4

### **Model Reference**



Power size of HD710 is referred to the standard 4 poles induction motor at rated voltage.

Overload:

Standard type, E type: 150% rated output current, 1 minute

P type: 110% rated output current, 1 minute

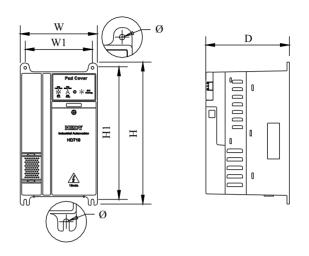
# **220V Rating Data**

Power supply: 200V~240V, 50Hz/60Hz, single/three phase							
Madalwaya	Drive power size	Rated input current (A)	Rated output current	Motor power	C:		
Model name	(kVA)	1/3PH	(A)	(kW)	Size		
HD710-20D00040	1.1	7.1/4	2.8	0.4	Α		
HD710-20D00075	1.9	12.8/7.1	5	0.75	Α		
HD710-20D00150	3.0	20.5/11.3	8	1.5	Α		
HD710-20D00220	4.2	24/14.5	11	2.2	В		
HD710-20D00400	6.7	16.5	17.6	4	С		

# **380V Rating Data**

Model name	Drive power size (kVA)	Rated input current (A)	Rated output current (A)	Motor power (kW)	Size
HD710-40T00075	1.7	3.6	2.5	0.75	Α
HD710-40T00150	2.8	5.7	4.2	1.5	А
HD710-40T00220E	3.4	6.1	5.2	2.2	Α
HD710-40T00220	3.8	8.3	5.8	2.2	В
HD710-40T00400	6.3	13.2	9.5	3.7	В
HD710-40T00550E	8.6	14.3	13	5.5	В
HD710-40T00550P	8.6	14.3	13	5.5	В
HD710-40T00550	8.6	12.4	13	5.5	С
HD710-40T00750	11	16.1	17	7.5	С
HD710-40T01100P	15.2	21	23	11	С

# **Mechanical Dimension And Mounting**



### **Mechanical Dimension**

Size	Model name	W (mm)	W1 (mm)	H (mm)	H1 (mm)	D (mm)	Mounting hole Ø (mm)	Weight (kg)
	HD710-20D00040	_			202.4 190	148.8	5	1.4
	HD710-20D00075							
A	HD710-20D00150	97.4	80	202.4				
_ ^	HD710-40T00075	97.4 80	00	202.4				
	HD710-40T00150							
	HD710-20D00220E							
	HD710-20D00220	142.4	123.5 22	220.4	220.4 208	155.5	5	2.2
	HD710-40T00220							
В	HD710-40T00400							
	HD710-40T00550E							
	HD710-40T00550P							
	HD710-20D00400	- 163.1	.1 142	300	280	176.8	6	
С	HD710-40T00550							4.7
	HD710-40T00750							4.7
	HD710-40T01100P							





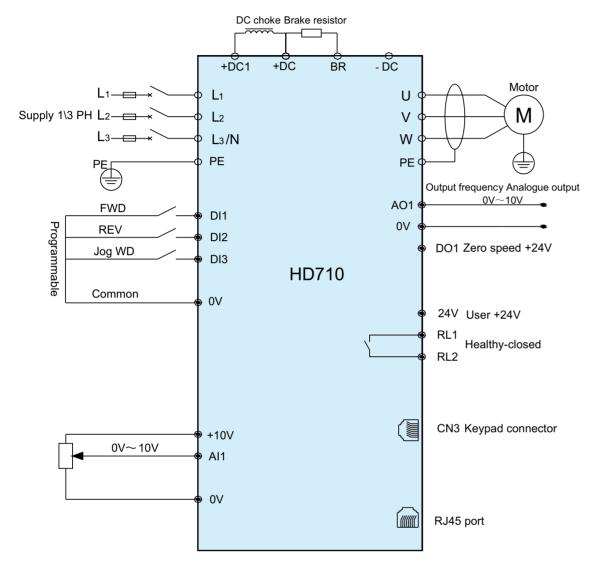


Automatic DT test platform

Automatic PCBA ATE test platform

Automatic FLASH test platorm

# **Typical Cabling**



#### NOTE:

- 1. All the programmable control terminal functions are factory default set.
- 2. For control wire, recommend using unshielded twisted pair, shielded cable or shielded twisted pair.
- 3. 5.5kW~11kW models (including 220V/4kW), DC Choke is fitted.



Soak test Module assembly

Drying

# **Control Terminal And Cabling**

#### **Control Terminal Diagram**

#### **Control Terminal And Comms. Port**


Туре	Terminal name	Function	Technical specification			
Serial Comms.	RS485	RJ45 port	Two lines, Modbus RTU protocol			
Digital input terminal	DI1∼DI3	Programmable digital input terminals	The common can be 0V or 24V by setting P04.01 (default is 0V). Input resistance: $10k\Omega$ High logic threshold: $10V\pm1V$ Sampling period: 1ms			
Digital output terminal	DO1	DO1 Programmable digital output terminal 1 Output voltage: 24V, maxmum output current: 50mA Update rate: 20ms				
Al1  Analogue input and output terminals		Programmable analogue input 1	0V to 10V, input resistance: $100kΩ$ 0 (4) mA to 20mA, load resistance: $188Ω$ Minimum potentiometer resistance: $0.5kΩ$ Resolution: $0.1%$ , Accuracy: $2%$ Sampling period: $5ms$			
ouput terrimas	AO1	Programmable analogue output 1	0V to 10V, maximum output current: 5mA Resolution: 0.4% Accuracy: $\pm 5\%$ Update rate: 5ms			
	10V	Analogue reference rail	Accuracy: 2%, maximum output current: 20mA			
	24V	User supply	Accuracy: ±15%, maximum output current: 100mA			
	0V	Common	Common connection for all external devices			
Rail supply and relay	RL1,RL2	Programmable relay 1 output contactors	Contactor rating: 250VAC/2A (cos φ =1) 250VAC/1A (cos φ =0.4) 30VDC/1A Update rate: 5ms Default: closed when powered and healthy.			

# **Display Panel**



7

### **Options**



### Quality Assurance & Reliability (CE/UL Certification)

Meet the following standard requirements:

IEC/EN 61800-5-1 Adjustable speed electrical power drive systems - Part 5-1:Safety requirements-

Electrical, thermal and energy

IEC/EN 61800-3 Adjustable speed electrical power drive systems - Part 3: EMC requirements and

specific test methods

UL 508C Power Conversion Equipment

GB/T 12668.2 Adjustable speed electrical power drive systems - part 2: General requirements-

Rating specifications for low voltage adjustable frequency a.c. power drive systems

GB 12668.3 Adjustable speed electrical power drive systems - part 3: EMC product standard

including specific test methods

IEC 60529 Degrees of protection provided by enclosures (IP Code)

Meet C3 without external EMC filter.







#### **Service Items**

- 1. Global warranty service
- 2. Field maintenance or Carry-in Service
- 3. Convenient and fast spare parts localization supply services
- 4. 24 hours technical consulting hot-line service
- 5. The expert site technical support service
- 6. Industry system solutions support service
- 7. Professional technical training service



#### **Service Net**



### **Certificates**



OHSMS Certificate



Environment Management System Certificate



Quality Management System Certificate



Quality Management System Certificate (HDIAC)

9